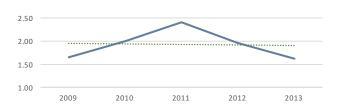
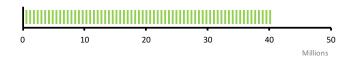
BALANCE SHEET

LSU of Alexandria

QUICK RATIO 1.62 CURRENT RATIO 1.62





ASSETS

CURRENT ASSETS	
Cash and cash equivalents	\$1,702,140.00
Short-term investments	\$136,974.00
Accounts receivable	\$5,780,735.00
Inventories	\$8,881.00
Deferred income taxes	\$0.00
Prenaid expenses and other current assets	\$23 137 00

\$7,651,867.00

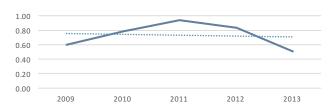
OTHER ASSETS

TOTAL CURRENT ASSETS

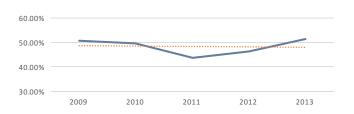
	Cash and Cash Equivalents	\$694,802.00
	Less accumulated depreciation	\$0.00
	Property, plant, and equipment (net)	\$30,329,301.00
	Long-term cash investments	\$1,791,108.00
	Equity investments	\$0.00
	Deferred income taxes	\$0.00
	Other assets	\$0.00
٠	TOTAL OTHER ASSETS	\$32,815,211.00

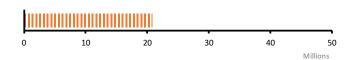
TOTAL ASSETS \$40,467,078.00

WORKING CAPITAL \$2,923,855.00 CASH RATIO 0.51



DEBT RATIO 0.51





LIABILITIES

CURRENT LIABILITIES

Bonds payable and current portion long-term debt	\$100,000.00
Accounts payable and accrued expenses	\$252,025.00
Unearned Revenues	\$4,207,263.00
 Held in Custody/Other	\$168,724.00
 TOTAL CURRENT LIABILITIES	\$4,728,012.00

OTHER LIABILITIES

	OTHER LIABILITIES	
	Compensated Absences	\$716,675.00
	OPEB Payable	\$11,672,510.00
	Bonds Payable	\$3,700,000.00
	Other	\$0.00
•••	TOTAL OTHER LIABILITIES	\$16,089,185.00

TOTAL LIABILITIES \$20,817,197.00